

# HONEY WORKS<sup>TM</sup>

FINANCIAL EDUCATION GUIDE



#### **Table of Contents**



















#### We Believe a Financial Education Should be Free.

Primerica has proudly distributed more than 30 million free copies of our How Money Works<sup>™</sup> book to help consumers find answers to their financial challenges.

While we offer a wide variety of consumer-related financial solutions, this book is not intended as a sales solicitation, but as a general education guide to help consumers become independent thinkers who can make their own choices about the solutions that are right for their unique situation. For more information on specific concepts or solutions, contact the Primerica Representative who gave you this book.

#### Ask Yourself ...



How can I save for the future when I have so much debt?



How much money is enough to retire? What if I started late?



If I die prematurely, what becomes of my family?



Can I ever truly become financially secure?

#### You Have the Power to Become Financially Independent



You don't need to earn a six-figure income to become financially independent.

You don't have to have a high-level job with a big salary.

You don't have to receive a large inheritance or win the lottery.



You can get out of debt.

You can build investments.

You can get on the path to financial independence.

By applying the simple principles in this book, you can achieve financial security and ultimately reach your goals. But nobody else can make it happen. It's up to you.

You have the power to change your life forever. Ready to get started?



# TAKE CONTROL

Did you know one of the biggest financial mistakes most people make is dependence? Dependence on others allows "outside" factors in people's lives to control them. The secret to financial security is learning to control the things you CAN control.

#### Pay Yourself First

Paying yourself first means putting yourself and your family before any other demands on your money. Paying yourself first is a form of self-respect. You must start with the end in mind.

Deposit a set amount each and every month into an investment program, no matter what other financial obligations you have. It's amazing how your money can grow if you invest even a small amount regularly at a good rate of return.

# Know Your Financial Independence Number

Have you heard of a Financial Independence Number (FIN)? It's the amount of money saved that you'd need to retire or be able to stop working. The FIN factors in expenses you'll have at retirement, any income coming in, inflation, and the withdrawal rate of retirement savings. It's important to calculate your FIN so you can determine what you need to do to reach that number before retirement.

#### **Adjust Your Priorities**

It's been said that:

If you make \$10 and spend \$9 = happiness
If you make \$10 and spend \$11 = misery

As you begin your journey to financial independence, remember this key point: It's not what you make, it's what you keep.

#### **Change Your Thinking**

The way you think about money is everything. Your mindset is a powerful thing — especially when it comes to money.

That explains why so many of the people who win the lottery ... end up losing it all. It helps you understand how so many millionaires are self made.

What is the difference between the two groups? It's how they think. If you think you don't deserve to be financially secure, you'll never be financially secure.

#### YOU CANNOT CONTROL

- Your Employer
- Taxes
- Inflation
- Rising Costs
- Interest Rates
- The Risk of a Single Investment

#### **BUT YOU CAN CONTROL**

- Saving for Retirement
- Other Sources of Income
- Ways to Reduce Your Taxes
- Maximizing Your Savings
- Saving More
- Paying Off and Consolidating Debt
- Diversity of Your Investment Choices

Who wouldn't like to retire early? Retirement is an amount of money, not an age. However, if you "upgrade" your self-image and believe you deserve the freedom and peace of mind that financial security provides, you'll have a better chance of doing what needs to be done to start building wealth.

#### **Adjust Your Lifestyle**

Along with setting priorities comes one tough rule of life: You can't have everything. You have to make conscious decisions about every purchase. An important concept to understand is want vs. need:

- A need is something you have to have, something you can't do without. You "need" food. You "need" shelter.
- A want is something you would like to have.
   You "want" ice cream. You "want" a bigger house.



If you want to achieve financial independence, you may have to make sacrifices for a period of time and go without some of your "wants." It's not that tough, but it is very, very important to your financial health.

#### **Earn Additional Income**

If your family income is very modest, things may be so tight that it's tough to invest more than \$50 a month. If you want to make significant progress, consider taking a part-time job to get the extra income needed to start your investment program.

#### **Realign Your Assets**

This is another way to take control and free up income for savings. There are two major areas in which families may not get their money's worth that are great areas to target for adjustment:

- Low-interest savings accounts or accumulations with banks. You can take money from a lower interest savings plan and invest it in an area that has the potential for higher returns.
- 2. High-cost life insurance. You can replace your expensive cash value life insurance policies with term life insurance and potentially save thousands of dollars in premium over time!

  Both of these areas are covered in more detail later in this book.

#### **Avoid the Credit Trap**

Credit cards are good for convenience, but that's it. Be careful to avoid the pitfalls of "plastic money." Pay your balance in full each month and you'll not only avoid interest charges, but you'll prevent your balance from escalating out of control. To keep your monthly charges under control, pay with cash. You'll probably find you spend less. If you are already caught in the credit trap, consider consolidating your high interest debt into a second mortgage. You DO have a choice about your financial future.

#### Set Goals and Have a Plan

You can't reach your destination if you don't know what it is. Setting goals gives you two things:

- 1. An incentive to make the necessary sacrifices
- Benchmarks along the way to gauge your progress

After you've set your goals, you need a road map to get you there. You need a financial game plan. Together with your goals, a game plan is the cement that holds together your financial foundation.

#### GOAL SETTING TIPS

1

Make a list. Whether your goals are big or small, current or future — get specific. Describing them in detail will help you visualize success.

2

Get personal. The more personal you make your goal, the more likely you are to do what it takes to achieve it. What's your motivation? Write that down.

3

Prioritize. Which goals are more easily attainable or more important to you? This can help you prioritize your list.

4

Create a timeline. Once you know what you want to achieve and the order of importance to you, create a timeline so you can stay on track.


5

Do the math. How much money will you need to save to achieve your goal? Figure in any amounts already saved. Create a plan and revisit it regularly.

# PAY YOURSELF FIRST

**PROBLEM:** At the end of the month, most people don't have anything left to save.

**SOLUTION:** At the first of the month, before you pay anyone else, commit to setting aside 10% of your income. Paying yourself first may be the single most important concept in this book.



#### It's Not What You Earn, It's What You Keep

Put yourself at the head of the line. Treat your savings like any other recurring bill that you must pay each month. Dedicate the appropriate amount from your paycheck and set it aside. While many people think nothing of sending enormous amounts of money to credit card companies on a regular and systematic basis, they balk at the idea of paying themselves first! Change that mindset. Get rid of your credit card debt and put those payments into your own savings. **Make a commitment to pay yourself first.** 

Average annual income (estimate) Α **CALCULATE** Times number of years worked В X **HOW MUCH** C Equals total amount earned **YOU'VE EARNED** AND Amount of personal savings D **HOW MUCH** YOU'VE SAVED Divide D by C Е This equals your percentage of income saved.

#### The Three Accounts You Need

To have a complete savings program, most people need three types of basic accounts:



#### **EMERGENCY ACCOUNT**

Goal: Minimum three months of income for purchases within 0-2 years.

- Emergencies
- Uncovered medical expense
- Major car repair



#### SHORT-TERM ACCOUNT

Goal: Minimum six months of income for purchases within 3-5 years.

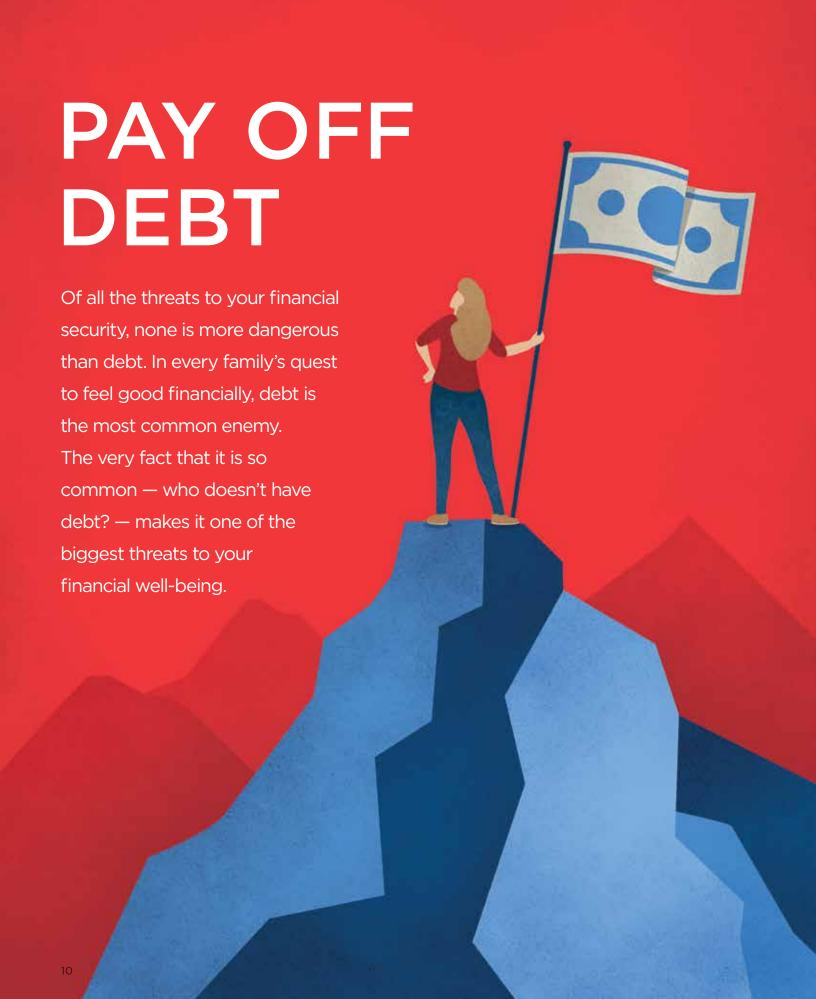
- Reserve for unforeseen events
- Loss of job
- Down payment for a house



#### WEALTH BUILDING ACCOUNT

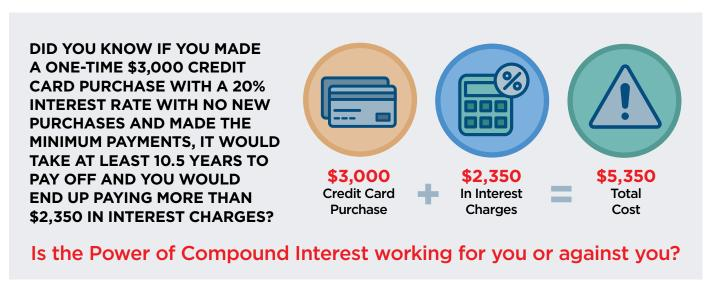
Goal: Enough money for you to retire in dignity and enjoy your life.

- Retirement income
- Long-term medical expenses
- Charitable giving
- Family legacy



#### The Bad News About Compounding

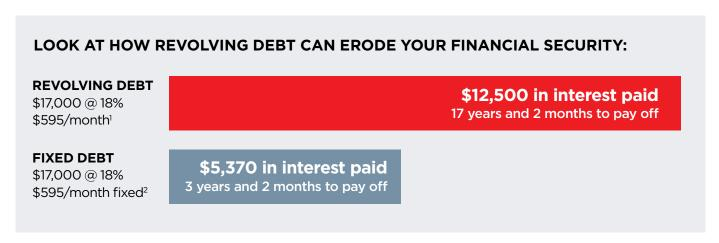
Compound interest is one of the most powerful financial forces in existence. When you are building savings, its power works in your favor. However, when you have debt, the power of compound interest works against you. When you pay just the minimum balance on your credit cards each month, interest charges are added to the remaining principal. This means your new balance is the principal PLUS the interest... and that amount gets compounded again and again. It's easy to see how small debts grow large quickly with compound interest.



Assumes 20% APR, and a minimum monthly payment of 3.5% of the balance or \$20, whichever is greater.

#### Revolving Debt vs. Fixed Debt

Credit card debt is what is known as "revolving" debt. The interest compounds daily instead of monthly, which means you can pay much more in interest. Because there is no fixed amount that you pay each month, your debt can go on forever. Additionally, your interest rate could change at almost any time and there is little a consumer can do beyond paying off the entire balance at once.



1. Assumes revolving payment (minimum) is 3.5% of the remaining balance or \$20, whichever is greater. First month's payment is shown and term assumes continued payment of minimum amount with no additional amounts paid. Also assumes no additional debt is incurred and payments decrease over time period. 2. Assumes payment of 3.5% of initial loan amount, no additional debt incurred and initial payment amount remains fixed throughout term of loan.

#### Work to Become Debt Free

Eliminating debt is key to your long term financial success. Depending on how much debt you have, this can feel overwhelming, but there are two simple money concepts that can help you pay off your debt: debt stacking and debt consolidation.

#### **Debt Stacking**

By taking into account the interest rate and amount of debt you have, debt stacking can help you identify an ideal order to pay them off. The target account is the debt that debt stacking suggests you pay off first. Pay all your debts consistently while focusing your efforts on paying off the target account with extra payments to the principal. When you pay off the target account, you roll that payment amount to the next target

account's payment, and so on, until all debts are paid off. This allows you to make the same total payment each month toward all of your debt and works best when you do not accrue new debts.

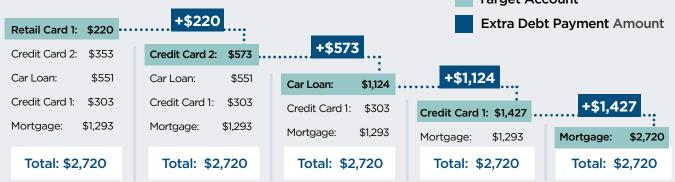
#### **Debt Consolidation**

When you consolidate a debt, you typically use a new loan to pay off your debts and consolidate those balances into a single loan, with one payment to one creditor. **Debt consolidation may lower your total minimum monthly debt payments and help you avoid thousands in interest.** It can also improve your credit score, lower your monthly payment, reduce your overall interest rate, make payments more manageable with fewer creditors to satisfy, and free up money to save and invest. When evaluating a debt consolidation solution, which is typically a first or second mortgage, consider your

#### **DEBT STACKING AT WORK**

As each debt is paid off, you apply the amount you were paying toward that debt to the payment that you were making on the next target account.

Target Account



Category	Without Debt Stacking	With Debt Stacking
Payoff	24 Years	9 Years 15 Years Sooner
Interest Avoided	\$0	\$130,050
Interest Paid	\$212,164	\$82,114
Monthly Payments	\$2,720	\$2,720

This example is for illustrative purposes only. The Debt Stacking concept assumes that: (1) you make consistent payments on all of your debts, (2) when you pay off the first debt in your plan, you add the payment you were making toward that debt to your existing payment on the next debt in your plan (therefore you make the same total monthly payment each month toward your debts), (3) you continue this process until you have paid off all of the debts in your plan. In the example above, when Retail Card 1 is paid off, the \$220 payment applied to Retail Card 1 is applied to Credit Card 2, accelerating its payment to \$573. After Credit Card 2 is paid off, the \$573 payment applied to Credit Card 2 is applied to the Car Loan for a total payment of \$1,124. The process is then continued until all debts are paid off. Note that the total payment per month remains constant.

blended interest rate for all your debt — including and excluding — any existing first mortgage.

In the example below, all non-mortgage debt is consolidated into one new loan with a lower interest rate and monthly payment — freeing up \$1,071 each month. Half of that (\$535) is used to target the new loan with extra payments toward principal and then taking the amount that was being paid toward the new loan and applying it to

the existing mortgage. The other half is invested each month. The loans are paid off 19 years faster, avoiding more than \$103,600 in interest!

#### **Debt Freedom Day**

A key ingredient to a successful retirement is getting out of debt. Know when you will be debt free. As long as you know you're in debt, you aren't fully in control of your financial future.

#### THE POWER OF DEBT CONSOLIDATION

Once the debt is paid off, adding the total monthly amount that was being paid toward debt to the ongoing monthly investment helps accumulate over \$1 million in investments within 10 years of paying off the debt. This is an example of how paying off your debt can help create wealth and financial independence.





Category (Balance @ Rate)	Without Debt Conso and Debt Stack (Making Minimum Monthly	ing		th Debt Consolidation and Debt Stacking Monthly Payments	
Retail Card (\$5,200 @ 28% Revolving)  Credit Card 1 (\$7,570 @ 18% Revolving)  Credit Card 2 (\$8,830 @ 22% Revolving)  Car Loan (\$15,754 @ 8% Fixed)	\$220 \$303 \$353 \$551	558 tal		\$0 \$0 \$0 \$0	
Personal Loan (\$12,854 @ 12% Fixed)  Home Equity Loan (New Loan: \$50,208 @ 10.075% Fixed)	\$131 <b>\$0</b>	With consolid		\$0 <b>\$487</b>	
Mortgage (\$232,568 @ 4.5% Fixed) Minimum Monthly Payment	\$1,293 \$2,851	the \$1,0 used to	558 is wards	\$1,293 \$1,780	
Additional Monthly Payment  Total Monthly Payment	<b>\$0</b> \$2,851	a ho equity addit	loan,	<b>\$535</b> \$2,315	More that \$103,60 in intere
Total Interest Paid Time to Payoff	\$214,058 33 Years, 4 Month	mon paym	thly nent	\$110,392 14 years, 3 months	avoided Paid of
Number of Debt Payments  Monthly Investment While Paying Off Debt	6 <b>\$0</b>	and mo		\$ <b>535</b>	19 year: sooner
Investment Balance at Debt Payoff Date Monthly Investment After Paying Off Debt	\$0 \$0			\$186,026 \$2,850	
Investment Balance 10 Years After Debt Payoff Date	\$0			\$1,011,863	

Refinancing or consolidating debt does not eliminate debt, only paying off debt does. A refinance or debt consolidation loan may lower the monthly debt payment obligation by lowering the blended interest rate on included debts, moving from revolving to fixed debt, and/or changing the duration of the payment term. While refinancing and consolidating existing debt(s) may reduce monthly payment obligations, the total finance charges may be higher over the life of the loan and/or may result in a longer payment term than the existing debt(s). Mention of savings over the life of the debt assumes payments are made timely for the entire term and that no new debt is added. This hypothetical assumes the continuation of monthly payments and contributions made in the indicated amounts every month for the stated terms. Hypothetical investment assumes a constant 9% rate of return, compounded annually, and is not indicative of any specific investment. Any actual investment may be subject to taxes and fees, which would lower performance. This example shows a constant rate of return, unlike many types of investments which will fluctuate in value. It is unlikely that an investment would grow 9% or more on a consistent basis. Investing entails risk including loss of principal. This hypothetical is for illustration purposes only. Individual results will vary.



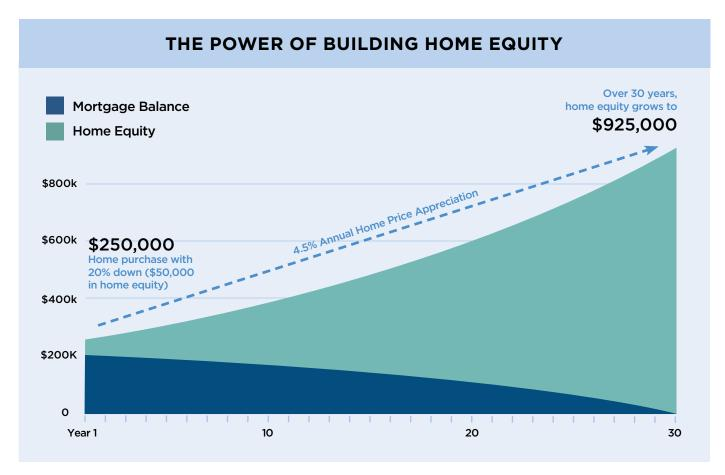
The dream of home ownership is as true today as it ever was, but did you know that owning a home could also be one of the wisest financial decisions you make?

#### Don't Pay to Put Your Landlord's Kids Through College

There are a lot of benefits to owning your own home. It's one of the best assets you can acquire, and you have the added benefit of enjoying your investment while making your home your own! Plus, you can benefit financially from home appreciation — not just on the money you put down, but also on the overall value of the home including the portion financed. There is power that comes through home appreciation, which has averaged 4.5% over the last 30 years.<sup>1</sup>

As a result of this powerful multiplier effect, home equity represents 50% of middle-income families' net worth or almost twice that of all their retirement savings combined.<sup>2</sup> So take steps today to start enjoying all the benefits of homeownership and stop paying to put your landlord's kids through college!

- 1 "House Price Index Datasets," fhfa.gov, viewed on September 5, 2023
- 2 "Trends in the Distribution of Family Wealth," cbo.gov, September 2022



Mortgage rate of 5.6% based on average 30-Year fixed rate 1994-2023 (Freddie Mac). Home price appreciation of 4.5% is based on average annualized appreciation from 1994-2023 (FHFA). The appreciation figures shown reflect continued appreciation at the same rate annually and does not take into consideration locality, taxes, or other factors, which could impact results. This example uses a constant rate unlike actual home values which will fluctuate over time. This hypothetical is forward looking and does not represent an actual home value appreciation or reflect any specific market period and is not intended to represent any particular home purchase and value appreciation. This hypothetical is for illustration purposes and does not reflect an actual client example. Past performance is no guarantee of future results.

Tax-related information is based on the current IRS tax code at the time of publication, which is subject to change. Neither Primerica nor its representatives are financial or estate planners, tax advisors, budget planners, credit counselors, or debt managers and neither offer tax advice or services. For related questions, please refer to an appropriately licensed professional.

#### ADVANTAGES OF OWNING A HOME VS. RENTING







Tax Advantages:
Take advantage
of potential tax
savings. Unlike
rent payments,
the interest you
pay on your
mortgage can be
tax deductible.



Your Home, Your Way: You don't have to answer to a landlord to decorate, organize, have pets, or improve your home. You have an opportunity to make your home your own.



Emotional
Benefits: Being
a homeowner
can bring you
happiness and
a sense of pride,
make you feel
more secure, and
provide a lot of
satisfaction. It can
also become one
of your greatest
financial assets!



Stability: Planting roots could save you money. Rent is typically raised or adjusted each year as the market fluctuates, where the principal and interest payment on a fixed rate mortgage won't change for the life of the loan.

#### **Reduce Your Income Taxes**

Did you know that interest payments and property taxes may be deductible for federal and state income tax purposes up to certain limits? That's another potential benefit of owning your own home.

#### Save for a Down Payment

Once you have established and funded an emergency account, you can fund a short-term account to buy a home. There are several mortgage programs that allow a qualified home

buyer to purchase a home with little to no money down. Many assume that you must have a 20% down payment to purchase a home. Few home buyers can save 20% of a home's value for a down payment, but don't worry — there are other options that may be available to you.

#### Make it Happen

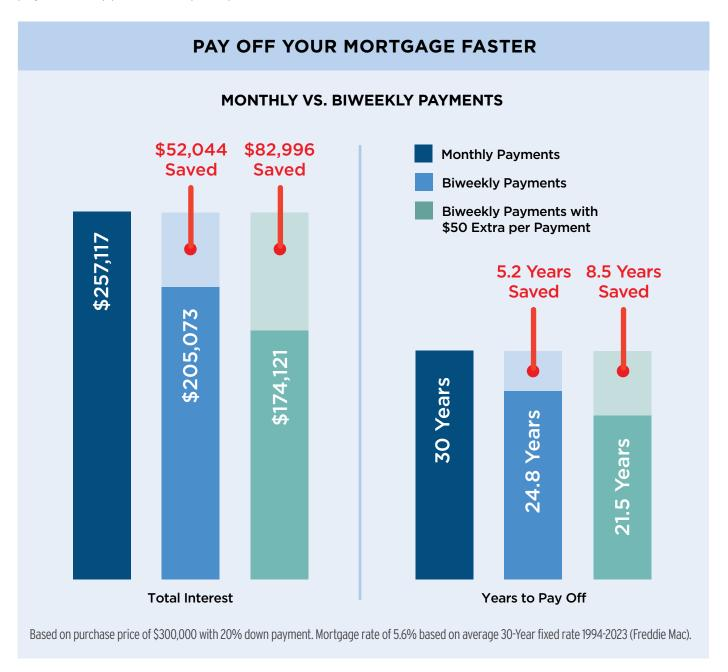
Home ownership doesn't have to remain a dream. Sit down and make a plan, potentially consult with a licensed financial professional on your options and then work to make your dream come true. You got this!

Tax-related information is based on the current IRS tax code at the time of publication which is subject to change. Neither Primerica nor its representatives are financial or estate planners, tax advisors, budget planners, credit counselors, or debt managers and neither offer tax advice or services. For related questions, please refer to an appropriately licensed professional.

#### Save Thousands by Paying Your Mortgage Biweekly

Did you know that you could easily make an extra mortgage payment each year by switching to biweekly payments? As a result, you can accelerate your mortgage payoff timeline by years and save thousands of dollars in interest. Biweekly payments are half of your monthly payment paid every two weeks.\*

Because a year has 52 weeks, this works out to 26 biweekly payments. Since these payments are half of the full amount of your monthly payment, they equate to 13 full payments. It's a good idea to confirm with your lender and service provider on how biweekly payments are accepted and that the extra payment is applied to the principal balance.



<sup>\*</sup> Any mention of time or interest cost savings over the life of the loan assumes that the indicated payments are made timely in accordance with the terms of the loan. Biweekly payment arrangements may not be available with all lenders and all servicers.

# DISCOVER THE RULE OF 72

Albert Einstein called compound interest the most powerful force in the universe. Why weren't we taught this in school? You can't win the game if you don't know the rules.

#### Do You Know The Rule of 72?

Divide the rate of return into 72 to find the approximate number of years it takes your money to double.

Years	3%	6%	12%
0	\$10,000	\$10,000	\$10,000
6	_	_	\$20,000
12	_	\$20,000	\$40,000
18	_	_	\$80,000
24	\$20,000	\$40,000	\$160,000
30	_	_	\$320,000
36	_	\$80,000	\$640,000
42	_	_	\$1,280,000
48	\$40,000	\$160,000	\$2,560,000

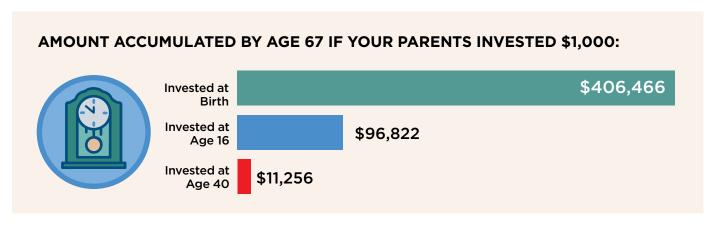


Based on The Rule of 72, a one-time contribution of \$10,000 doubles six more times at 12% than at 3% over 48 years.

This table serves as a demonstration of how The Rule of 72 concept works from a mathematical standpoint. It is not intended to represent an investment. The chart uses constant rates of return, unlike most investments which will fluctuate in value. It does not include fees or taxes, which would lower performance. It is unlikely that an investment would grow 10% or more on a consistent basis.

#### It Pays to Start Investing Early

Suppose your parents had invested \$1,000 on the day you were born. Applying The Rule of 72, if you left the account untouched until you turned 67, that \$1,000 could grow to \$406,466 at a 9% annual rate of return — without you ever having to add another penny!



For illustrative purposes only to demonstrate the principal of compound interest using The Rule of 72 formula. The chart uses constant rates of return, unlike many types of investments which will fluctuate in value. This example uses a constant 9% rate of return and assumes that no distributions were made. The illustration does not include fees and taxes that would lower results. The 9% rate of return is a hypothetical interest rate compounded on a monthly basis. It is unlikely that an investment could grow at 9% or more on a consistent basis. Investing entails risk, including loss of principal. Shares, when redeemed, may be worth more or less than their original value.

#### **Use Time and Consistency**

It has been said that the only two things life gives you are opportunity and time. Time, combined with rate of return and consistency, are powerful keys to achieving financial security.

You've seen how time can be the best friend of growth. But most people don't have \$1,000 to invest all at once. They must depend on smaller amounts, invested on a schedule, to build wealth. If that's your situation, consistency can be the fuel that makes your investment grow exponentially.

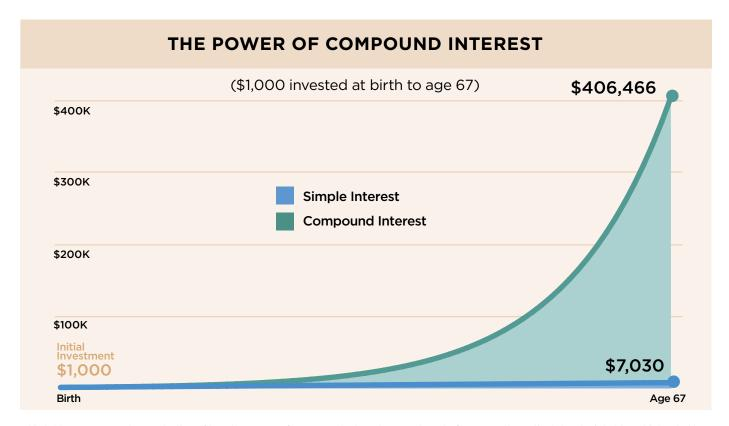
# The Power of Compound Interest

Remember your parents who invested \$1,000 at a hypothetical rate of return of 9% when you were

born? The simple interest would be \$90 (and \$90/ year, when multiplied by 67 years, is \$6,030 in total interest). Then how did you withdraw more than \$406,400 at age 67? Because of one of the most important keys to wealth you can ever learn: the power of compound interest.

Here is how it works: The first year's earnings on the investment, 9% or \$93.81, was added to the balance of \$1,000 to make \$1,093.81. The next year, \$102.61 was earned on the \$1,093.81. The total in the account was then \$1,196.42. As the account grew each year, the return was calculated on the total in the account, including all the past earnings. The compounding of the interest is how \$1,000 grew to more than \$406,400.

With the power of compound interest at work for you, you'll be amazed at how a few hundred dollars can become a thousand. See The Rule of 72 at work in the chart below.



This table serves as a demonstration of how the Power of Compound Interest concept works from a mathematical standpoint. It is not intended to represent an investment. The chart uses constant rates of return, unlike most investments which will fluctuate in value and is based on the principal of compound interest with no distributions. It does not include fees or taxes, which would lower performance. It is unlikely that an investment would grow 9% or more on a consistent basis.

#### **Monthly JUST A LITTLE MORE** Contribution HAS A BIG IMPACT Take a look at the difference between saving \$20 a month versus \$100 a month. While saving \$80 more a month may be a challenge financially, the increased dollar amount definitely pays off. Years \$20 \$100 Just \$100 a month compounding at a 10 \$3,900 \$19,500 hypothetical 9% rate 20 \$13,460 \$67,300 totals more than \$36,890 30 \$184,450 \$470,000 after 40 \$94,330 \$471,650 40 years.

This table serves as a demonstration of how the Power of Compound Interest concept works from a mathematical standpoint. It is not intended to represent an investment. The chart uses constant rates of return, unlike many types of investments which will fluctuate in value. It does not include fees or taxes, which would lower performance. It is unlikely that an investment would grow 9% or more on a consistent basis.

#### Don't Pay the High Cost of Waiting

If you're like most people, you don't have a lot of money. That's why time is so critical. When you're young, you can save small amounts and still end up with thousands of dollars. If you wait to begin saving, you must save much more. If you want to be financially independent, you don't have a choice — you must start now. One thing is certain: You can't afford the high cost of waiting.

FOR RE	ETIREME	IS TO SAVE \$1,000,000 ENT AT AGE 67, LOOK RENCE TIME MAKES:	THE SOONER YOU BEGIN TO SAVE, THE GREATER THE GROWTH ON YOUR INVESTMENT:		
Monthly	Savings R	Required	The High	h Cost of Waiting (\$1	00/month at 9%)
Begin	Save	Cost to wait	Begin	Total at Age 67	Cost to wait
Age 25	\$177	_	Age 25	\$566,920	_
Age 35	\$448	more than 2.5 times more	Age 26	\$517,150	\$49,770
Age 45	\$1,203	nearly 7 times more	Age 30	\$357,240	\$209,680
Age 55	\$3,852	more than 21 times more	Age 40	\$137,780	\$429,140

These examples serve as a demonstration of how the Power of Compound Interest concept works from a mathematical standpoint. It is not intended to represent an investment. The chart uses constant rates of return, unlike many types of investments which will fluctuate in value. It does not include fees or taxes, which would lower performance. It is unlikely that an investment would grow 9% or more on a consistent basis.

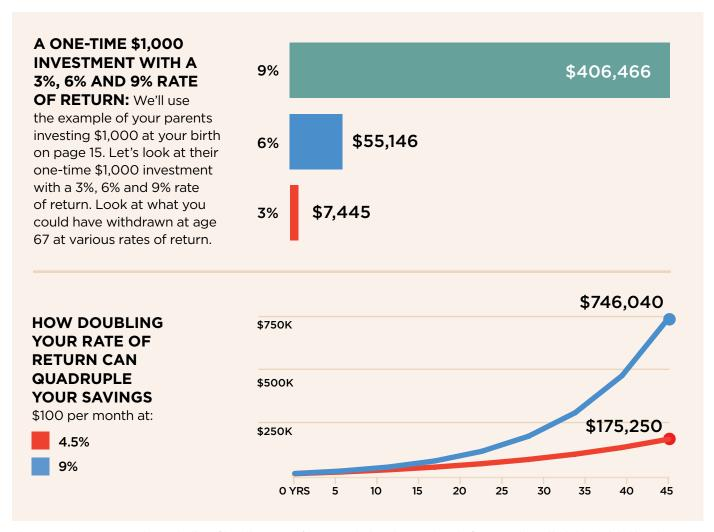
### The Importance of Rate of Return

There's another critical key to building financial security that's often overlooked. It's the rate of return (sometimes referred to as the interest rate). The difference of a few percentage points may seem minor, but the impact of the rate of return when combined with time is significant. You might think that if you could earn a 9% rate of return instead of 4.5%, your money would double. Not so! Remember the "power of compound interest?" That 4.5% difference adds up to much more over time — and can mean thousands of dollars for you and your family.

## Rate of Return in Action

Now you can see why the rate of return you receive on your savings or investment account is so important. Your main objective in saving is to accumulate as much savings as possible. You can reach the same objective in one of two ways:





These examples serve as a demonstration of how the Power of Compound Interest concept works from a mathematical standpoint. It is not intended to represent an investment. The chart uses constant rates of return, unlike many types of investments which will fluctuate in value. It does not include fees or taxes, which would lower performance. It is unlikely that an investment would grow 9% or more on a consistent basis.

#### SAVING AND INVESTING

#### 1

"You'll have the most success growing your wealth when you have a mix of accounts that are both high and low risk, as well as a mix of short- and long-term goals that you're working toward."

CNBC.com, "There's 'a lot of life to live' before age 59: How to invest your savings for both short- and long-term goals," February 29, 2024

#### 2

"In general, you should save to preserve your money and invest to grow your money. Depending on your specific goals and when you plan to reach them, you may choose to do both."

Fortune.com, "Saving vs. Investing: How to Choose the Right Strategy to Hit Your Money Goals," March 7, 2023

#### 3

"To make the process less intimidating, start small when saving for retirement and slowly increase your savings rate over time... Regardless of how much money you start with, any amount is better than none."

CNBC.com, "Here's why it's so important to start saving and investing in your 20s," July 30, 2023

#### 4

an emergency fund for shortterm expenses is important, but investing for retirement and the future is arguably just as crucial."

CNBC.com, "Here's Why You Shouldn't Shy Away from Investing, Even If You Only Have a Small Amount of Money," February 27, 2023

#### 5

"Unless you are independently wealthy, setting aside money today to see that you have enough for the years down the road by starting a retirement fund is not an option — it's mandatory."

Investopedia.com, "Retirement Fund: How to Start Saving," December 7, 2022



One of the most important expenditures the average family should make is life insurance. It is also one of the most misunderstood. It is absolutely critical that you make the right decision about the kind and amount of life insurance to buy. In fact, the wisdom of your life insurance purchase could make a major difference in your family's security, should you die, and your quality of life if you don't.

#### The Importance of Life Insurance



How much is your car worth?

Do you insure it?



How much is your house worth?

Do you insure it?



How much is your life worth?

Probably a lot more than your car or your house!

Can you afford NOT to insure your life?

#### What's Its Purpose?

Life insurance should really be called "income protection" because its purpose is to protect the family against the premature death of a breadwinner or a caregiver. It acts as a substitute for income. Remember when you calculated how much you'll earn in your lifetime? It was a fortune, wasn't it? The potential risk of losing that earning power is what makes life insurance a necessity.

#### Who Should Buy It?

Mainly people who have others depending on them for income support. If you have a nonearning spouse and/or children, or some other significant financial obligation, you need life insurance. Your spouse may also need coverage, even if he or she doesn't work, if child care or other expenses would result from the spouse's death. If you're single or have significant cash resources, you probably don't need it.

#### What Should You Buy?

Inexpensive term life insurance. A common misconception about life insurance is that it is a permanent need for each family. Most financial experts see it as a way to simply "buy time" until you accumulate savings, not as a permanent fixture in your financial program.

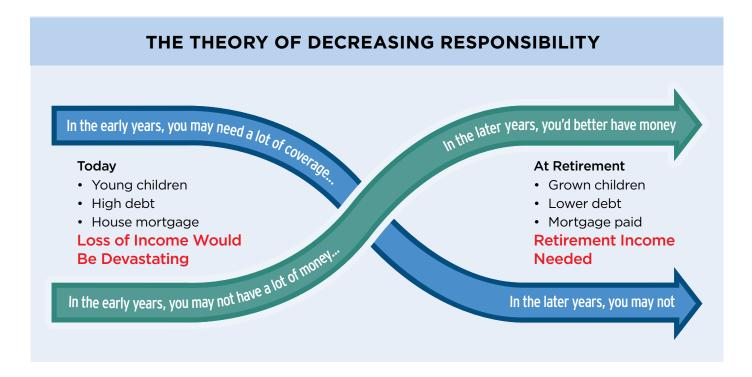
#### All Life Insurance Is **Not Created Equal**

Group life insurance can be a wonderful benefit from your employer, but did you know?

- You don't **OWN** your group life policy, so if you are no longer a full-time employee for any reason, you may no longer be covered and your family is at risk of losing those benefits.
- There may be full-time work provisions on your group life insurance that could force you to lose your coverage if you have to go on short-term or long-term disability.

#### **How Life Works**

According to the Theory of Decreasing Responsibility (illustrated below), your need for life insurance mirrors family responsibilities. When you're young, you buy low-cost death protection, term life insurance, enough to protect the loss of your earning power, and put the maximum amount you can afford into a promising investment program. When you're older, you may have much less need for insurance coverage. If you've saved and invested wisely you should have a significant amount of accumulated cash. You've become "self-insured" and eliminated your need for life insurance. When you reach retirement age, there really is no substitute for cash.



#### How Much Is Enough?

If you're like most Americans, probably more than you have! **Ten times your annual salary is a good rule of thumb.** 

**CONSUMER TIP:** Buy life insurance exactly like you buy other kinds of insurance — auto, homeowners, health — for protection only.

Wouldn't you think it was silly if someone tried to sell you auto insurance that included a long-term savings plan? The same is true for life insurance. It pays to buy your insurance separately from your investments.

**REMEMBER:** Do not combine your savings with your life insurance.

#### Concerns About Cash Value

When it comes to life insurance, you have two basic choices: some form of cash value life insurance (including indexed universal life) and term life insurance. In cash value insurance, as a "bundled" policy, you buy both your death benefit and a cash value feature. However, this doesn't enable you to maximize the benefits of the Theory of Decreasing Responsibility. These concerns have led many leading financial experts to direct consumers away from cash value life insurance.

## Buy Term and Invest the Difference

With the "Buy Term and Invest the Difference" model, you have greater control over your benefits. Because protection and savings are completely separate, you can better control the death benefit and the investment portion. Buying term insurance typically allows you to get more insurance coverage for less money. Then you can use that money you've saved to invest for the future, pay down debt or use toward achieving other financial goals.



#### **CASH VALUE**

Typically higher initial premium

Includes an investment component

In traditional plans, you can receive your cash value OR your life insurance, **NOT BOTH.**In certain plans only, you can get your cash value **IF** you pay extra fees.



#### **TERM**

Lower initial premium

No investment component (You can control your investment on your own.)

Pure death protection

Cash value life insurance can be universal life, indexed universal life, whole life, etc., and may contain features in addition to death protection, such as dividends, interest, or cash value available for a loan or upon surrender of the policy. Cash value insurance usually has level premiums for the life of the policy. Term insurance provides a death benefit and its premiums increase after initial premium periods and at certain ages.

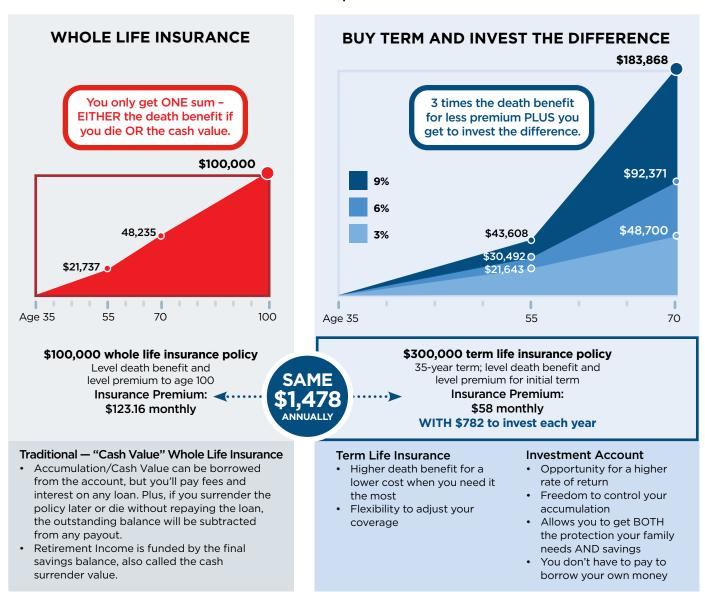
QUESTION: With cash value life insurance, how do you know what you are paying?

**ANSWER:** This can be hard to determine in a bundled product, especially with indexed universal life and variable life. In addition to the cost of death protection, cash value policies may have significant fees. And with the "two-in-one" approach, it's difficult to separate the cost of insurance from the other elements of the policy. This makes it difficult to comparison shop.

**REMEMBER:** Any time you're not sure what you're paying, you risk making a bad decision.

# Never Buy Life Insurance as an Investment — Buy Term and Invest the Difference

We believe saving should never be bundled with a life insurance policy. Compare what you get with whole life insurance to term life insurance and a separate investment account.



Monthly premium and accumulated cash value for whole life policy is an average of whole life policies from three major North American life insurance companies for male, age 35 and standard risk. Monthly premium for term life policy is an average of term life policies from four major North American life insurance companies for male, age 35 and standard risk.

Cash value life insurance can be universal life, whole life, etc., and may contain features in addition to death protection, such as dividends, interest, or cash value available for a loan or upon surrender of the policy. Cash value insurance usually has a level premium for the life of the policy. Term insurance provides a death benefit only and its premiums increase after initial premium periods and at certain ages.

Hypothetical investment assumes a constant 9% rate of return, compounded annually, and is not indicative of any specific investment. Any actual investment may be subject to taxes and fees, which would lower performance. This example shows a constant rate of return, unlike many types of investments which will fluctuate in value. It is unlikely that an investment would grow 9% or more on a consistent basis. Investing entails risk including loss of principal.

This material is intended only for general educational purposes and is not a solicitation of a life insurance policy.

# WARNING: CASH VALUE LIFE INSURANCE MAY NOT BE WHAT YOU THINK IT IS

- Cash value life insurance may not be right for you. Be careful with these types of "products:"
- Cash Value Life Insurance
- Whole Life Insurance
- Permanent Life Insurance
- Universal Life Insurance
- Variable Universal Life Insurance
- Indexed Universal Life Insurance
- Infinite Banking
- Cash value grows "tax deferred" NOT "tax free."

- "Living Benefits" are not exactly what you might think.
- It takes the average policy many years to build cash value and the surrender value in the first few years is generally a fraction of the money you have already paid into the policy.
- If you own any of the products listed above, or are approached by someone marketing these products, you need to get the facts.

#### WHAT THE EXPERTS SAY

'Consumers should avoid IUL because the insurers and agents who sell the product have no obligation to work in the consumer's best interest. Mix in massively complex products designed to juice illustrations with opaque and unaccountable features and you have the recipe for future financial disaster,' said Birny Birnbaum (executive director of the nonprofit Center for Economic Justice) in a July 2020 statement that warned consumers against buying IUL.

Forbes.com, "Sounding the Alarm on Indexed Universal Life Insurance (IUL)," November 11, 2022

Committing to a permanent life insurance policy of any kind is rarely the best financial move.

Most financial experts advise against high-cost whole life insurance and recommend that individuals purchase low-cost term life insurance and invest the savings.

Fool.com, "Indexed Universal Life (IUL) Insurance: What It Is and Whether It's for You,"

February 21, 2023

Indexed universal life insurance is known for having a lot of costs, administrative expenses, sales fees and commissions, the cost of insurance, surrender charges and more. These all impact the cost of your premiums and how much you can build in cash value.

Forbes.com, "Explained:

Forbes.com, "Explained: Indexed Universal Life Insurance (IUL Insurance)," May 10, 2022 But critics say indexed universal life insurance is being sold dishonestly. 'They are complex products sold with false promises and deceptive marketing,' says Birny Birnbaum, executive director of the nonprofit Center for Economic Justice. 'Stay away from them.' Forbes.com, "Sounding the Alarm on Indexed Universal Life Insurance (IUL)," November 11, 2022



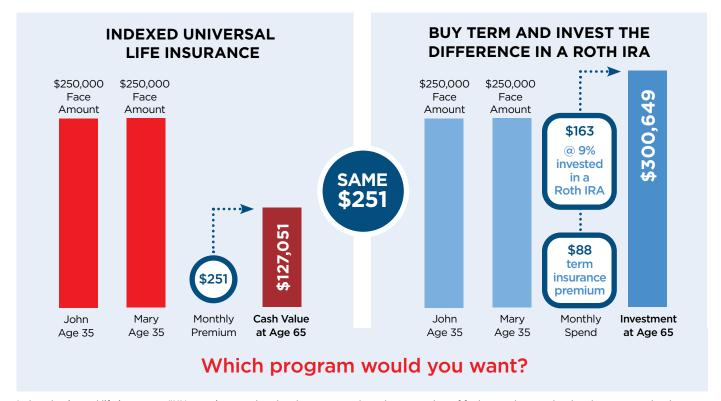
#### FOUR PROBLEMS WITH CASH VALUE LIFE INSURANCE

PROBLEM #2: You have to borrow your own money.

PROBLEM #3: X It typically has a low rate of return.

PROBLEM #4: You lose your cash value if you die, with traditional policies.

In certain plans only, you can get your cash value IF you pay extra fees.



Indexed universal life insurance (IUL) premiums and cash value may vary based on a number of factors and guaranteed and non-guaranteed assumptions. Hypothetical IUL policy premiums and cash value in this example are based on an average monthly premium from five insurance companies for male and female (both age 35 and standard risk) and assume an indexed interest rate of 5.21%, non-guaranteed. IUL policies may have benefits such as interest or cash value available for a loan or upon surrender of the policy.

Monthly premium for term life policy is an average of term life policies from four major North American life insurance companies for male and female, both age 35 and standard risk, 30 year term. Term insurance provides a death benefit only and its premiums increase after initial premium periods and at certain ages.

Hypothetical investment assumes a constant 9% rate of return, compounded monthly, and is not indicative of any specific investment. Any actual investment may be subject to taxes and fees, which would lower performance. This example shows a constant rate of return, unlike many types of investments which will fluctuate in value. It is unlikely that an investment would grow 9% or more on a consistent basis. Investing entails risk including loss of principal.

#### **OUR PHILOSOPHY: The Three "Nevers" of Buying Life Insurance**

NEVER #1: Never buy any kind of "cash value" or whole life insurance, including universal life.

**NEVER #2:** Never buy life insurance as an investment.

**NEVER #3:** Never buy a life insurance policy that pays dividends.

# WHAT THE EXPERTS SAY ABOUT TERM INSURANCE

**H** 

Term insurance is pure protection, like fire insurance or auto insurance, its sole function is to support your family if you die. You can buy large amounts of coverage for modest amounts of money — and big policies are what your spouse and children need.

Jane Bryant Quinn, Making the Most of Your Money Now, 2009

"

In my opinion, there is only one kind of life insurance that makes sense for the vast majority of us: term life insurance.

Suze Orman, The Road to Wealth: A Comprehensive Guide to Your Money, 2009

Experts typically recommend term life insurance over both universal and whole life insurance.

Time.com, "What Is Universal Life Insurance: A Complete Guide," January 14, 2022 11

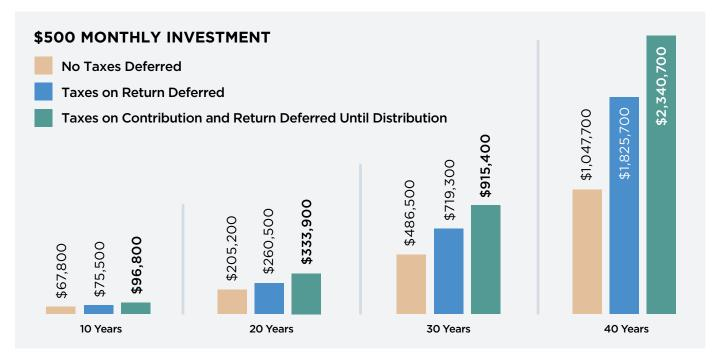
Term life insurance is cheaper than whole life and covers you for a set period of time.

NerdWallet.com, "Term Life vs. Whole Life Insurance: Differences and How to Choose," March 20, 2023



#### The Power of Tax-Deferred Savings

As you begin "paying yourself first," you can invest money you've earmarked for your long-term goals through a tax-deferred retirement account. This allows you to postpone paying taxes on your earnings. That means more money is allowed to compound and work for you than if income taxes were taken out of each year's earnings. Take a look at the power of tax deferral:



You should consider your personal investment time horizon or income tax bracket, both current and anticipated, when making a decision that could impact the results of this comparison. The chart uses constant rates of return, unlike many types of investments which will fluctuate in value. Assumes a federal 22% income tax bracket. Lower tax rates on capital gains and dividends would make the investment return on the taxable investment more favorable, thereby reducing the difference in performance between the examples shown. Any tax-deductible contributions are taxed as ordinary income upon withdrawal and tax-deferred growth may be taxed as ordinary income upon withdrawal. Earnings on the investment are at 9% constant nominal rate, compounded monthly and do not include taxes, fees, or expenses. This hypothetical assumes no distributions until retirement. Actual investments will fluctuate in value. The above amounts are based on monthly contributions of \$500 (earned income, adjusted for taxes). Investing entails risk, including loss of principal. Shares, when redeemed, may be worth more or less than their original value.

#### TAX DEDUCTION

A DEDUCTION is an amount of money you can subtract from your gross income before you calculate taxes. The more you can reduce your gross income with deductions, the less the amount you'll pay income taxes on. It PAYS to deduct. Remember to consult your tax advisor regarding your personal tax situation.

#### TAX DEFERRAL

A DEFERRAL means that you can "postpone" payment of current taxes until a later date in the future, commonly at retirement. The great thing about deferring taxes to retirement is the expectation that you will be in a lower tax bracket when you have to pay taxes on the money.

Tax-related information is based on the current IRS tax code at the time of publication which is subject to change. Neither Primerica nor its representatives offer tax services. For related questions, please refer to an appropriately licensed professional.

#### Which IRA Do You Prefer?

You have a few choices when it comes to Individual Retirement Accounts (IRAs). Which one works best for your situation?

TRADITIONAL IRA (DEDUCTIBLE)	Benefit: Tax savings now and tax deferral until retirement. Saves you money by giving you and your spouse the potential to contribute \$7,000 each (if you meet certain requirements) of your gross income, which reduces your taxable income. You postpone payment of taxes on any earnings until they are withdrawn at a date in the future, commonly retirement. <sup>1</sup>
TRADITIONAL IRA (NON-DEDUCTIBLE)	Benefit: Earnings on your IRA are tax-deferred until retirement. If you exceed certain income limits, your Traditional IRA contributions may not be deducted from your current tax bill. However, your non-deductible contributions will grow on a tax-deferred basis.
ROTH IRA	Benefit: Contributions are not deductible, but you receive tax deferral on earnings and tax-free withdrawals later. Contributions are made with "after-tax" money. However, when you withdraw the money from a Roth IRA, none of it will be taxed so long as certain parameters are met. <sup>2</sup> Key advantages: Your contributions can be available any time, without penalty and there aren't required minimum distributions.

1. Keep in mind that withdrawals from traditional IRAs are subject to income taxes at your ordinary tax rate, and early withdrawals, made before reaching age 59 1/2, may be subject to a 10% penalty unless a qualifying exemption applies. You may be eligible for annual income tax deductions based on your Annual Gross Income. Please consult a tax professional to see if you qualify. 2. Earnings on a Roth IRA may be tax-free if you hold the account for five years and obtain the age of 59 1/2 before taking withdrawals. As long as the account has been open at least five years and you are age 59 1/2 when you begin withdrawing the proceeds.

#### **Comparing Tax Treatments**

CATEGORY	TRADITIONAL IRA	ROTH IRA
Contribution Limit (for 2024)	<b>Up to 7000</b> (Age 50 and above: up to \$8,000)	<b>Up to \$7,000</b> (Age 50 and above: up to \$8,000)
Deductibility	<b>Deductible</b> (Income limits apply)	Non-Deductible
Earnings	Tax-Deferred	Tax-Deferred
Retirement Withdrawals (After age 59 1/2)	Taxable	<b>Tax-Free</b> (If the Roth IRA is held at least five years)
Distributions	Required at Age 73	No Age Requirement

Income limitations may restrict the amount that you may contribute to a Deductible IRA or a Roth IRA. Additionally, the amount you may contribute to an IRA is reduced by contributions to other IRAs. Withdrawals before 59 1/2 may be subject to ordinary income tax and a 10% tax penalty. Primerica representatives do not offer tax advice. Consult your tax advisor with any questions. Tax-related information is based on the current IRS tax code at the time of publication which is subject to change.

#### The High Cost of Waiting

It can't be stressed enough: The sooner you start to save, the less you will have to put away.

Look at how investing in an IRA today can help you secure a comfortable retirement.

Age         Annual Contribution         End-of-Year Accumulation           22         \$7,000         \$7,660         22         0         0           23         \$7,000         \$16,030         23         0         0           24         \$7,000         \$25,190         24         0         0           25         \$7,000         \$35,210         25         0         0           26         \$7,000         \$46,170         26         0         0           27         \$7,000         \$88,160         27         0         0           28         \$7,000         \$85,610         29         0         0           30         \$30,2430         31         \$7,000         \$16,030           31         \$102,430         31         \$7,000         \$25,190           32         \$112,040         32         \$7,000         \$25,190           33         \$122,550         33         \$7,000         \$35,210           34         \$134,6620         35         \$7,000         \$35,210           35         \$146,620         35         \$7,000         \$35,610           37         \$175,420         37         \$7,000	Individual A: Contributes from Ages 22-29		dividual A: Contributes from Ages 22-29 Individual B: Contributes from Ages 30-67		
23	Age Annual Contribution End-of-Year Accumulation		Age	Annual Contribution	End-of-Year Accumulation
24 \$7,000 \$25,190 24 0 0 0 0 0 0 0 0 0 0 0 0 0 0 0 0 0 0	22 \$7,000	\$7,660	22	0	0
25 \$7,000 \$35,210 25 0 0 0 0 26		\$16,030		0	0
26 \$7,000 \$46,170 26 0 0 0 27 \$7,000 \$58,160 27 0 0 0 0 28 \$7,000 \$58,160 27 0 0 0 0 29 \$7,000 \$85,610 29 0 0 0 0 0 0 0 0 0 0 0 0 0 0 0 0 0 0					
27 \$7,000 \$58,160 27 0 0 0 29 \$7,000 \$71,270 28 0 0 0 0 37,000 \$71,270 28 0 0 0 0 0 0 0 0 0 0 0 0 0 0 0 0 0 0					
28 \$7,000 \$71,270 28 0 0 0 0 0 0 0 0 0 0 0 0 0 0 0 0 0 0					
29   \$7,000   \$85,610   29   0   0   0   0   0   0   0   0   0	. ,	• •			_
30 0 \$93.650 30 \$7,000 \$7,660 31 0 \$102,430 31 \$7,000 \$16,030 32 0 \$112,040 32 \$7,000 \$25,190 333 0 \$112,040 32 \$7,000 \$25,190 333 0 \$122,550 33 \$7,000 \$35,210 34 0 \$134,040 34 \$7,000 \$46,170 35 0 \$146,620 35 \$7,000 \$58,160 36 0 \$160,370 36 \$7,000 \$71,270 \$7 0 \$175,420 37 \$7,000 \$85,610 38 0 \$191,870 38 \$7,000 \$101,300 39 0 \$209,870 39 \$7,000 \$101,300 39 0 \$209,870 40 \$7,000 \$137,230 41 0 \$251,090 41 \$7,000 \$137,230 42 0 \$274,650 42 \$7,000 \$137,230 44 0 \$328,500 410 43 \$7,000 \$224,780 44 0 \$328,590 44 \$7,000 \$224,780 44 0 \$328,590 44 \$7,000 \$221,650 45 0 \$359,420 45 \$7,000 \$221,650 46 0 \$339,3130 46 \$7,000 \$221,650 46 0 \$339,3130 46 \$7,000 \$221,650 49 0 \$340,010 47 \$7,000 \$221,650 45 0 \$359,420 45 \$7,000 \$221,650 46 0 \$339,3130 46 \$7,000 \$221,650 49 0 \$4470,350 48 \$7,000 \$328,330 48 0 \$470,350 48 \$7,000 \$328,330 48 0 \$470,350 48 \$7,000 \$328,330 48 0 \$470,350 48 \$7,000 \$328,330 49 0 \$514,470 49 \$7,000 \$328,330 49 0 \$514,470 49 \$7,000 \$328,330 49 0 \$514,470 49 \$7,000 \$328,330 50 \$7,000 \$448,850 50 \$65,790 \$45,860 51 0 \$615,520 51 \$7,000 \$454,860 51 0 \$615,520 51 \$7,000 \$454,860 51 0 \$615,520 51 \$7,000 \$560,240 55 0 \$881,060 55 \$7,000 \$586,310 55 0 \$881,060 55 \$7,000 \$328,330 50 \$7,000 \$454,860 51 0 \$805,500 54 \$7,000 \$328,330 50 \$7,000 \$454,860 51 0 \$805,500 54 \$7,000 \$328,330 50 \$7,000	. ,				
31         0         \$102,430         31         \$7,000         \$16,030           32         0         \$112,040         32         \$7,000         \$25,190           33         0         \$122,550         33         \$7,000         \$35,210           34         0         \$134,040         34         \$7,000         \$46,170           35         0         \$166,620         35         \$7,000         \$58,160           36         0         \$180,370         36         \$7,000         \$112,270           37         0         \$172,420         37         \$7,000         \$85,610           38         0         \$191,870         38         \$7,000         \$101,300           39         0         \$209,870         39         \$7,000         \$118,460           40         0         \$299,560         40         \$7,000         \$137,230           41         0         \$2251,090         41         \$7,000         \$180,220           43         0         \$300,410         43         \$7,000         \$224,780           44         0         \$328,590         44         \$7,000         \$231,650           45         \$7,000	. ,				
32 0 \$112,040 32 \$7,000 \$25,190 33 0 \$122,550 33 \$7,000 \$35,210 34 0 \$134,040 34 \$7,000 \$35,210 36 0 \$134,040 34 \$7,000 \$58,160 36 0 \$146,620 35 \$7,000 \$58,160 36 0 \$160,370 36 \$7,000 \$58,160 37 0 \$175,420 37 \$7,000 \$85,610 38 0 \$191,870 38 \$7,000 \$101,300 39 0 \$209,870 39 \$7,000 \$138,460 40 0 \$229,560 40 \$7,000 \$137,230 41 0 \$225,190 41 \$7,000 \$157,760 42 0 \$274,650 42 \$7,000 \$180,220 43 0 \$300,410 43 \$7,000 \$204,780 44 0 \$230,640 45 \$7,000 \$231,650 44 0 \$328,590 44 \$7,000 \$231,650 45 0 \$359,420 45 \$7,000 \$231,650 46 0 \$358,420 45 \$7,000 \$231,650 46 0 \$358,420 45 \$7,000 \$231,650 46 0 \$358,420 45 \$7,000 \$231,650 46 0 \$358,420 45 \$7,000 \$231,650 50 \$45 0 \$355,420 45 \$7,000 \$231,650 50 \$66 57,000 \$366,790 \$660,240 \$66 0 \$673,260 50 \$7,000 \$408,850 50 \$7,000 \$408,850 50 \$7,000 \$408,850 50 \$7,000 \$454,860 51 0 \$615,520 51 \$7,000 \$560,240 55 0 \$861,520 51 \$7,000 \$560,240 55 0 \$861,520 51 \$7,000 \$560,240 55 0 \$861,520 51 \$7,000 \$620,450 55 0 \$861,520 51 \$7,000 \$620,450 55 0 \$615,520 51 \$7,000 \$560,240 55 0 \$861,520 51 \$7,000 \$662,450 55 0 \$861,520 51 \$7,000 \$662,450 55 0 \$861,520 51 \$7,000 \$662,450 55 0 \$861,520 51 \$7,000 \$662,450 55 0 \$861,520 51 \$7,000 \$662,450 55 0 \$861,520 51 \$7,000 \$662,450 55 0 \$861,520 51 \$7,000 \$662,450 55 0 \$861,520 51 \$7,000 \$662,450 55 0 \$861,520 51 \$7,000 \$662,450 55 0 \$861,520 51 \$7,000 \$662,450 55 0 \$861,520 51 \$7,000 \$662,450 55 0 \$861,520 51 \$7,000 \$662,450 55 0 \$861,520 51 \$7,000 \$662,450 55 0 \$861,520 51 \$7,000 \$662,450 55 0 \$861,520 51 \$7,000 \$662,450 55 0 \$861,520 51 \$7,000 \$662,450 55 0 \$861,520 51 \$7,000 \$662,450 56 0 \$861,520 51 \$7,000 \$662,450 56 0 \$861,520 51 \$7,000 \$662,450 56 0 \$861,520 51 \$7,000 \$837,140 57 \$7,000 \$837,140 57 \$7,000 \$1,261,150 59 \$7,000 \$1,27,590 59 0 \$1,261,150 59 \$7,000 \$1,27,590 59 0 \$1,261,150 59 \$7,000 \$1,27,590 59 0 \$1,261,150 59 \$7,000 \$1,27,590 59 0 \$1,261,150 59 \$7,000 \$1,27,590 59 0 \$1,261,500 60 \$7,000 \$1,27,590 50 50 \$1,27,590 50 50 \$1,27,590 50 50 \$1,27,590 50 50 \$1,27,590 50 50 51,27,000 \$1,27,590 50 51,27,590 51,27,590 51,27,590 51,27,590 51					
33         0         \$122,550         33         \$7,000         \$35,210           34         0         \$134,040         34         \$7,000         \$46,170           35         0         \$146,620         35         \$7,000         \$58,160           36         0         \$160,370         36         \$7,000         \$71,270           37         0         \$175,420         37         \$7,000         \$85,610           38         0         \$191,870         38         \$7,000         \$101,300           39         0         \$209,870         39         \$7,000         \$118,460           40         0         \$229,560         40         \$7,000         \$137,230           41         0         \$2251,090         41         \$7,000         \$157,760           42         0         \$274,650         42         \$7,000         \$180,220           43         0         \$300,410         43         \$7,000         \$221,780           44         0         \$328,590         44         \$7,000         \$231,650           45         0         \$359,420         45         \$7,000         \$231,650           45         0 <td></td> <td></td> <td></td> <td></td> <td></td>					
34         0         \$134,040         34         \$7,000         \$46,170           35         0         \$146,620         35         \$7,000         \$58,160           36         0         \$160,370         36         \$7,000         \$71,270           37         0         \$175,420         37         \$7,000         \$85,610           38         0         \$191,870         38         \$7,000         \$101,300           39         0         \$209,870         39         \$7,000         \$118,460           40         0         \$229,560         40         \$7,000         \$157,7230           41         0         \$251,090         41         \$7,000         \$157,760           42         0         \$274,650         42         \$7,000         \$180,220           43         0         \$330,410         43         \$7,000         \$204,780           44         0         \$328,590         44         \$7,000         \$261,030           45         0         \$339,3130         46         \$7,000         \$261,030           47         0         \$430,010         47         \$7,000         \$328,330           48         0 </td <td></td> <td></td> <td></td> <td></td> <td></td>					
35         0         \$146,620         35         \$7,000         \$58,160           36         0         \$160,370         36         \$7,000         \$71,270           37         0         \$175,420         37         \$7,000         \$85,610           38         0         \$191,870         38         \$7,000         \$101,300           39         0         \$209,870         39         \$7,000         \$118,460           40         0         \$229,550         40         \$7,000         \$137,230           41         0         \$2251,090         41         \$7,000         \$157,760           42         0         \$274,650         42         \$7,000         \$180,220           43         0         \$330,410         43         \$7,000         \$231,650           44         0         \$328,590         44         \$7,000         \$231,650           45         0         \$359,420         45         \$7,000         \$261,030           46         0         \$3393,130         46         \$7,000         \$223,1650           48         0         \$470,350         48         \$7,000         \$328,330           49         0					
36         0         \$160,370         36         \$7,000         \$71,270           37         0         \$175,420         37         \$7,000         \$85,610           38         0         \$191,870         38         \$7,000         \$101,300           39         0         \$209,870         39         \$7,000         \$1137,230           40         0         \$229,560         40         \$7,000         \$157,760           41         0         \$2251,090         41         \$7,000         \$157,760           42         0         \$274,650         42         \$7,000         \$180,220           43         0         \$300,410         43         \$7,000         \$224,780           44         0         \$328,590         44         \$7,000         \$221,650           45         0         \$359,420         45         \$7,000         \$2231,650           46         0         \$393,130         46         \$7,000         \$2231,650           47         0         \$430,010         47         \$7,000         \$328,370           48         0         \$470,350         48         \$7,000         \$456,730           50 <td< td=""><td></td><td>5.</td><td></td><td></td><td></td></td<>		5.			
38         0         \$191,870         38         \$7,000         \$101,300           39         0         \$209,870         39         \$7,000         \$118,460           40         0         \$229,560         40         \$7,000         \$157,760           41         0         \$251,090         41         \$7,000         \$180,220           42         0         \$274,650         42         \$7,000         \$180,220           43         0         \$300,410         43         \$7,000         \$204,780           44         0         \$328,590         44         \$7,000         \$261,030           45         0         \$339,130         46         \$7,000         \$223,170           47         0         \$430,010         47         \$7,000         \$228,330           48         0         \$470,350         48         \$7,000         \$366,790           49         0         \$514,470         49         \$7,000         \$458,860           51         0         \$615,520         51         \$7,000         \$505,190           52         0         \$673,260         52         \$7,000         \$686,310           55         0	36 0	\$160,370	36	\$7,000	
39         0         \$209,870         39         \$7,000         \$118,460           40         0         \$229,560         40         \$7,000         \$137,230           41         0         \$251,090         41         \$7,000         \$157,760           42         0         \$274,650         42         \$7,000         \$180,220           43         0         \$300,410         43         \$7,000         \$204,780           44         0         \$328,590         44         \$7,000         \$231,650           45         0         \$358,420         45         \$7,000         \$231,650           46         0         \$393,130         46         \$7,000         \$223,170           47         0         \$430,010         47         \$7,000         \$328,330           48         0         \$4470,350         48         \$7,000         \$366,790           49         0         \$514,470         49         \$7,000         \$448,850           50         0         \$673,260         51         \$7,000         \$550,190           52         0         \$673,260         52         \$7,000         \$686,310           54		\$175,420		\$7,000	
40         0         \$229,560         40         \$7,000         \$137,230           41         0         \$251,090         41         \$7,000         \$157,760           42         0         \$274,650         42         \$7,000         \$180,220           43         0         \$300,410         43         \$7,000         \$204,780           44         0         \$328,590         44         \$7,000         \$231,650           45         0         \$359,420         45         \$7,000         \$223,170           46         0         \$359,130         46         \$7,000         \$223,170           47         0         \$430,010         47         \$7,000         \$328,330           48         0         \$470,350         48         \$7,000         \$328,330           49         0         \$514,470         49         \$7,000         \$408,850           50         0         \$615,520         51         \$7,000         \$562,240           51         0         \$673,260         52         \$7,000         \$662,240           54         0         \$805,500         54         \$7,000         \$686,310           55         0		/			
41         0         \$251,090         41         \$7,000         \$157,760           42         0         \$274,650         42         \$7,000         \$180,220           43         0         \$300,410         43         \$7,000         \$204,780           44         0         \$328,590         44         \$7,000         \$231,650           45         0         \$359,420         45         \$7,000         \$261,030           46         0         \$3593,130         46         \$7,000         \$228,330           47         0         \$430,010         47         \$7,000         \$328,330           48         0         \$470,350         48         \$7,000         \$366,790           49         0         \$514,470         49         \$7,000         \$408,850           50         0         \$562,730         50         \$7,000         \$454,860           51         0         \$673,260         52         \$7,000         \$560,240           53         0         \$736,410         53         \$7,000         \$620,450           54         0         \$881,060         55         \$7,000         \$686,310           58					
42         0         \$274,650         42         \$7,000         \$180,220           43         0         \$300,410         43         \$7,000         \$204,780           44         0         \$328,590         44         \$7,000         \$231,650           45         0         \$359,420         45         \$7,000         \$261,030           46         0         \$393,130         46         \$7,000         \$293,170           47         0         \$430,010         47         \$7,000         \$328,330           48         0         \$470,350         48         \$7,000         \$366,790           49         0         \$514,470         49         \$7,000         \$408,850           50         0         \$562,730         50         \$7,000         \$454,860           51         0         \$615,520         51         \$7,000         \$500,240           53         0         \$673,260         52         \$7,000         \$560,240           54         0         \$805,500         54         \$7,000         \$686,310           55         0         \$881,060         55         \$7,000         \$758,340           56         0					
43         0         \$300,410         43         \$7,000         \$204,780           44         0         \$328,590         44         \$7,000         \$231,650           45         0         \$359,420         45         \$7,000         \$261,030           46         0         \$333,130         46         \$7,000         \$293,170           47         0         \$430,010         47         \$7,000         \$328,330           48         0         \$470,350         48         \$7,000         \$366,790           49         0         \$514,470         49         \$7,000         \$448,850           50         0         \$562,730         50         \$7,000         \$454,860           51         0         \$615,520         51         \$7,000         \$560,240           53         0         \$736,410         53         \$7,000         \$660,245           54         0         \$805,500         54         \$7,000         \$686,310           55         0         \$881,060         55         \$7,000         \$837,140           57         0         \$1,054,110         57         \$7,000         \$923,320           58 <td< td=""><td></td><td></td><td></td><td></td><td></td></td<>					
44         0         \$328,590         44         \$7,000         \$231,650           45         0         \$359,420         45         \$7,000         \$261,030           46         0         \$393,130         46         \$7,000         \$293,170           47         0         \$430,010         47         \$7,000         \$328,330           48         0         \$470,350         48         \$7,000         \$366,790           49         0         \$514,470         49         \$7,000         \$408,850           50         0         \$562,730         50         \$7,000         \$454,860           51         0         \$615,520         51         \$7,000         \$505,190           52         0         \$673,260         52         \$7,000         \$500,400           53         0         \$736,410         53         \$7,000         \$686,310           54         0         \$805,500         54         \$7,000         \$758,340           55         0         \$837,100         \$686,310         \$758,340           57         0         \$963,710         56         \$7,000         \$758,340           57         0					
45         0         \$359,420         45         \$7,000         \$261,030           46         0         \$393,130         46         \$7,000         \$293,170           47         0         \$430,010         47         \$7,000         \$328,330           48         0         \$470,350         48         \$7,000         \$366,790           49         0         \$514,470         49         \$7,000         \$408,850           50         0         \$562,730         50         \$7,000         \$454,860           51         0         \$615,520         51         \$7,000         \$505,190           52         0         \$673,260         52         \$7,000         \$560,240           53         0         \$736,410         53         \$7,000         \$560,240           54         0         \$805,500         54         \$7,000         \$686,310           55         0         \$881,060         55         \$7,000         \$758,340           56         0         \$963,710         56         \$7,000         \$837,140           57         0         \$1,054,110         57         \$7,000         \$1,017,590           58         <					
46         0         \$393,130         46         \$7,000         \$293,170           47         0         \$430,010         47         \$7,000         \$328,330           48         0         \$470,350         48         \$7,000         \$366,790           49         0         \$514,470         49         \$7,000         \$448,850           50         0         \$562,730         50         \$7,000         \$454,860           51         0         \$615,520         51         \$7,000         \$505,190           52         0         \$673,260         52         \$7,000         \$560,240           53         0         \$736,410         53         \$7,000         \$620,450           54         0         \$805,500         54         \$7,000         \$686,310           55         0         \$881,060         55         \$7,000         \$758,340           56         0         \$963,710         56         \$7,000         \$837,140           57         0         \$1,054,110         57         \$7,000         \$1,017,590           58         0         \$1,261,150         59         \$7,000         \$1,233,500           60					
47         0         \$430,010         47         \$7,000         \$328,330           48         0         \$470,350         48         \$7,000         \$366,790           49         0         \$514,470         49         \$7,000         \$408,850           50         0         \$562,730         50         \$7,000         \$454,860           51         0         \$615,520         51         \$7,000         \$500,240           52         0         \$673,260         52         \$7,000         \$560,240           53         0         \$736,410         53         \$7,000         \$620,450           54         0         \$805,500         54         \$7,000         \$686,310           55         0         \$881,060         55         \$7,000         \$758,340           56         0         \$963,710         56         \$7,000         \$837,140           57         0         \$1,152,990         58         \$7,000         \$923,320           58         0         \$1,261,150         59         \$7,000         \$1,120,710           60         0         \$1,508,860         61         \$7,000         \$1,491,800           61		,			
48         0         \$470,350         48         \$7,000         \$366,790           49         0         \$514,470         49         \$7,000         \$408,850           50         0         \$562,730         50         \$7,000         \$454,860           51         0         \$615,520         \$1         \$7,000         \$505,190           52         0         \$673,260         \$2         \$7,000         \$560,240           53         0         \$736,410         \$3         \$7,000         \$620,450           \$4         0         \$805,500         \$4         \$7,000         \$686,310           \$5         0         \$881,060         \$5         \$7,000         \$758,340           \$6         0         \$963,710         \$6         \$7,000         \$837,140           \$7         0         \$1,054,110         \$7         \$7,000         \$923,320           \$8         0         \$1,152,990         \$8         \$7,000         \$1,017,590           \$9         0         \$1,261,150         \$9         \$7,000         \$1,233,500           61         0         \$1,508,860         61         \$7,000         \$1,491,800           62					
49         0         \$514,470         49         \$7,000         \$408,850           50         0         \$562,730         50         \$7,000         \$454,860           51         0         \$615,520         51         \$7,000         \$505,190           52         0         \$673,260         52         \$7,000         \$560,240           53         0         \$736,410         53         \$7,000         \$620,450           54         0         \$805,500         54         \$7,000         \$686,310           55         0         \$881,060         55         \$7,000         \$758,340           56         0         \$963,710         56         \$7,000         \$837,140           57         0         \$1,054,110         57         \$7,000         \$923,320           58         0         \$1,152,990         58         \$7,000         \$1,120,710           60         0         \$1,261,150         59         \$7,000         \$1,233,500           61         0         \$1,508,860         61         \$7,000         \$1,356,860           62         0         \$1,650,400         62         \$7,000         \$1,491,800           63<		: **			
50         0         \$562,730         50         \$7,000         \$454,860           51         0         \$615,520         51         \$7,000         \$505,190           52         0         \$673,260         52         \$7,000         \$560,240           53         0         \$736,410         53         \$7,000         \$620,450           54         0         \$805,500         54         \$7,000         \$686,310           55         0         \$881,060         55         \$7,000         \$758,340           56         0         \$963,710         56         \$7,000         \$837,140           57         0         \$1,054,110         57         \$7,000         \$923,320           58         0         \$1,152,990         58         \$7,000         \$1,017,590           59         0         \$1,261,150         59         \$7,000         \$1,233,500           61         0         \$1,508,860         61         \$7,000         \$1,356,860           62         0         \$1,650,400         62         \$7,000         \$1,491,800           63         0         \$1,974,560         64         \$7,000         \$1,803,940 <td< td=""><td></td><td></td><td></td><td></td><td></td></td<>					
52         0         \$673,260         52         \$7,000         \$560,240           53         0         \$736,410         53         \$7,000         \$620,450           54         0         \$805,500         54         \$7,000         \$686,310           55         0         \$881,060         55         \$7,000         \$758,340           56         0         \$963,710         56         \$7,000         \$837,140           57         0         \$1,054,110         57         \$7,000         \$923,320           58         0         \$1,152,990         58         \$7,000         \$1,017,590           59         0         \$1,261,150         59         \$7,000         \$1,120,710           60         0         \$1,379,450         60         \$7,000         \$1,233,500           61         0         \$1,508,860         61         \$7,000         \$1,356,860           62         0         \$1,650,400         62         \$7,000         \$1,491,800           63         0         \$1,805,220         63         \$7,000         \$1,639,400           64         0         \$1,974,560         64         \$7,000         \$1,977,430	50 0		50		
53         0         \$736,410         53         \$7,000         \$620,450           54         0         \$805,500         54         \$7,000         \$686,310           55         0         \$881,060         55         \$7,000         \$758,340           56         0         \$963,710         56         \$7,000         \$837,140           57         0         \$1,054,110         57         \$7,000         \$923,320           58         0         \$1,152,990         58         \$7,000         \$1,017,590           59         0         \$1,261,150         59         \$7,000         \$1,120,710           60         0         \$1,379,450         60         \$7,000         \$1,233,500           61         0         \$1,508,860         61         \$7,000         \$1,356,860           62         0         \$1,650,400         62         \$7,000         \$1,491,800           63         0         \$1,974,560         64         \$7,000         \$1,800,840           64         0         \$2,159,780         65         \$7,000         \$1,977,430           66         0         \$2,362,390         66         \$7,000         \$2,170,590	51 O		51		
54         0         \$805,500         \$4         \$7,000         \$686,310           55         0         \$881,060         \$5         \$7,000         \$758,340           56         0         \$963,710         \$6         \$7,000         \$837,140           57         0         \$1,054,110         \$7         \$7,000         \$923,320           58         0         \$1,152,990         \$8         \$7,000         \$1,017,590           59         0         \$1,261,150         \$9         \$7,000         \$1,120,710           60         0         \$1,379,450         60         \$7,000         \$1,233,500           61         0         \$1,508,860         61         \$7,000         \$1,356,860           62         0         \$1,650,400         62         \$7,000         \$1,491,800           63         0         \$1,805,220         63         \$7,000         \$1,839,400           64         0         \$2,159,780         65         \$7,000         \$1,977,430           66         0         \$2,362,390         66         \$7,000         \$2,170,590		\$673,260			\$560,240
55         0         \$881,060         \$55         \$7,000         \$758,340           56         0         \$963,710         \$6         \$7,000         \$837,140           57         0         \$1,054,110         \$7         \$7,000         \$923,320           58         0         \$1,152,990         \$8         \$7,000         \$1,017,590           59         0         \$1,261,150         \$9         \$7,000         \$1,120,710           60         0         \$1,379,450         60         \$7,000         \$1,233,500           61         0         \$1,508,860         61         \$7,000         \$1,356,860           62         0         \$1,650,400         62         \$7,000         \$1,491,800           63         0         \$1,805,220         63         \$7,000         \$1,693,400           64         0         \$1,974,560         64         \$7,000         \$1,800,840           65         0         \$2,159,780         65         \$7,000         \$1,977,430           66         0         \$2,362,390         66         \$7,000         \$2,170,590					
56         0         \$963,710         56         \$7,000         \$837,140           57         0         \$1,054,110         57         \$7,000         \$923,320           58         0         \$1,152,990         58         \$7,000         \$1,017,590           59         0         \$1,261,150         59         \$7,000         \$1,120,710           60         0         \$1,379,450         60         \$7,000         \$1,233,500           61         0         \$1,508,860         61         \$7,000         \$1,356,860           62         0         \$1,650,400         62         \$7,000         \$1,491,800           63         0         \$1,805,220         63         \$7,000         \$1,639,400           64         0         \$1,974,560         64         \$7,000         \$1,800,840           65         0         \$2,159,780         65         \$7,000         \$1,977,430           66         0         \$2,362,390         66         \$7,000         \$2,170,590					
57         0         \$1,054,110         57         \$7,000         \$923,320           58         0         \$1,152,990         58         \$7,000         \$1,017,590           59         0         \$1,261,150         59         \$7,000         \$1,120,710           60         0         \$1,379,450         60         \$7,000         \$1,233,500           61         0         \$1,508,860         61         \$7,000         \$1,356,860           62         0         \$1,650,400         62         \$7,000         \$1,491,800           63         0         \$1,805,220         63         \$7,000         \$1,639,400           64         0         \$1,974,560         64         \$7,000         \$1,800,840           65         0         \$2,159,780         65         \$7,000         \$1,977,430           66         0         \$2,362,390         66         \$7,000         \$2,170,590					
58         0         \$1,152,990         58         \$7,000         \$1,017,590           59         0         \$1,261,150         59         \$7,000         \$1,120,710           60         0         \$1,379,450         60         \$7,000         \$1,233,500           61         0         \$1,508,860         61         \$7,000         \$1,356,860           62         0         \$1,650,400         62         \$7,000         \$1,491,800           63         0         \$1,805,220         63         \$7,000         \$1,639,400           64         0         \$1,974,560         64         \$7,000         \$1,809,840           65         0         \$2,159,780         65         \$7,000         \$1,977,430           66         0         \$2,362,390         66         \$7,000         \$2,170,590					
59         0         \$1,261,150         59         \$7,000         \$1,120,710           60         0         \$1,379,450         60         \$7,000         \$1,233,500           61         0         \$1,508,860         61         \$7,000         \$1,356,860           62         0         \$1,650,400         62         \$7,000         \$1,491,800           63         0         \$1,852,220         63         \$7,000         \$1,639,400           64         0         \$1,974,560         64         \$7,000         \$1,809,840           65         0         \$2,159,780         65         \$7,000         \$1,977,430           66         0         \$2,362,390         66         \$7,000         \$2,170,590					
60     0     \$1,379,450     60     \$7,000     \$1,233,500       61     0     \$1,508,860     61     \$7,000     \$1,356,860       62     0     \$1,650,400     62     \$7,000     \$1,491,800       63     0     \$1,805,220     63     \$7,000     \$1,639,400       64     0     \$1,974,560     64     \$7,000     \$1,800,840       65     0     \$2,159,780     65     \$7,000     \$1,977,430       66     0     \$2,362,390     66     \$7,000     \$2,170,590					
61       0       \$1,508,860       61       \$7,000       \$1,356,860         62       0       \$1,650,400       62       \$7,000       \$1,491,800         63       0       \$1,805,220       63       \$7,000       \$1,639,400         64       0       \$1,974,560       64       \$7,000       \$1,800,840         65       0       \$2,159,780       65       \$7,000       \$1,977,430         66       0       \$2,362,390       66       \$7,000       \$2,170,590					
62       0       \$1,650,400       62       \$7,000       \$1,491,800         63       0       \$1,805,220       63       \$7,000       \$1,639,400         64       0       \$1,974,560       64       \$7,000       \$1,800,840         65       0       \$2,159,780       65       \$7,000       \$1,977,430         66       0       \$2,362,390       66       \$7,000       \$2,170,590					
64 0 \$1,974,560 64 \$7,000 \$1,800,840 65 0 \$2,159,780 65 \$7,000 \$1,977,430 66 0 \$2,362,390 66 \$7,000 \$2,170,590					
65 0 \$2,159,780 <b>65 \$7,000 \$1,977,430</b> 66 0 \$2,362,390 <b>66 \$7,000 \$2,170,590</b>	63 0		63		
66 0 \$2,362,390 <b>66 \$7,000 \$2,170,590</b>		\$1,974,560		\$7,000	
		. , ,			
		. , ,			
67 0 \$2,584,000 <b>67 \$7,000 \$2,381,860</b>	67 0	\$2,584,000	67	\$7,000	\$2,381,860

#### Would you rather be Individual A or Individual B?

The hypothetical 9% rate of return, compounded monthly, and tax-deferred accumulation shown for both IRA accounts are not guaranteed or intended to demonstrate the performance of any actual investment. Unlike actual investments, the accounts show a constant rate of return without any fees or charges. Any tax-deductible contributions are taxed and tax-deferred growth may be taxed upon withdrawal. Withdrawals from an IRA prior to age 59 1/2 may be subject to a 10% penalty tax. Assumes payments are made at the beginning of each year. Investing entails risk, including loss of principal. Shares, when redeemed, may be worth more or less than their original value.



Many people fail financially because they don't understand the key concept of becoming an owner, not a loaner. Most people are "loaners." They deposit their money in what they consider to be "safe" investments, usually a local bank or credit union. But here's what happens.

#### Bypass the Middleman

Banks usually pay a low interest rate on their customers' deposits and then loan that money out or invest that money directly in the economy. The bank gains a higher rate of return on its investments and is happy to pay you a lower interest rate for the use of your money. As a general rule, what you really have there is a "loaning" account, rather than a "savings" account. You are lending money to the bank and they are making a profit off your money. You have no choice but to reverse the situation if you want to make your money work for you. You must become an "owner," not a "loaner." You must learn to "bypass the middleman."



#### **Are You Earning a Guaranteed Loss?**

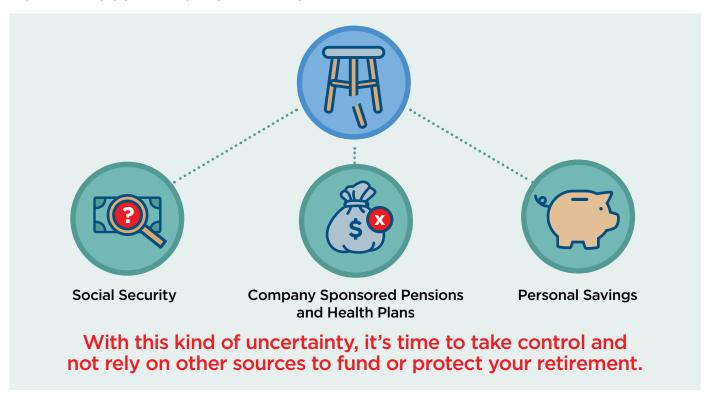
Even though you may feel comfortable with the fact that deposits in banks and savings and loans are "guaranteed" against loss by the FDIC, what you are purchasing with that kind of "guarantee" is something you hadn't counted on — a guaranteed loss!

You earn interest for the year:	\$150
But you pay \$33 in taxes on that interest at 22%:	-\$33
So, your net earnings are:	\$117
Your resulting balance would be:	\$10,117
but if inflation is 5%, your buying power would be reduced to:	\$9,635

This 22% tax rate is hypothetical. The example provided assumes a 22% federal tax bracket. Each circumstance differs based upon individual tax brackets. A different tax rate will change the result. Savings and CD accounts are generally FDIC insured up to \$250,000 per bank.

#### The Broken Three-Legged Stool

For years, financial experts used the analogy of a three-legged stool to demonstrate the primary sources that provide retirement income. However, gone are the days when you can count on a pension and health insurance from your employer in retirement. Plus, Social Security doesn't seem so "secure" anymore. Altogether, these three "legs" used to represent a stable source of income and protection, but not anymore. Simply put, it's up to you to fund your retirement.



#### Don't Just Save, Invest

**QUESTION:** With the problem of low returns in "safe" investments, where can you go to have the opportunity to get the kind of rate of return you need to keep ahead of the savings game?

**ANSWER:** Equity investments (the stock market). Investing in the market takes you out of the "savings" mode and into the "investing" mode.

**QUESTION:** Are stocks guaranteed?

**ANSWER:** No. There is always a potential for loss, as well as gain. **But for a greater potential rate of return, many investors are willing to accept a greater degree of risk.** 

**QUESTION:** How much will the average senior spend on health care related expenses in retirement?

**ANSWER:** On average, a senior may spend \$157,000 in retirement. The right supplemental health plan can make a world of difference.

"Retiree Medical Costs Are Expected to Moderate, but Still High," NYtimes.com, June 30, 2023

REMEMBER: You have learned why you should be an "owner" versus a "loaner." If you want a "guarantee" on your money, be willing to accept a relatively low return.

#### Rate of Return Is the Key

While saving is important, that alone won't typically be enough to see you through your retirement years. Investing is one of the best ways to grow wealth over time.

How you choose to invest your money is also important, as some investment vehicles offer greater potential for growth and potentially higher risks. The rate of return (the amount of growth on your initial investment) will be different depending on how you decide to invest, so make sure you choose an investment strategy that suits your goals, timeline and risk tolerance.



Source: Morningstar. Past performance is no guarantee of future results. This chart is for illustrative purposes and does not represent an actual investment. Further, the returns do not reflect the past or future performance of any specific investment. All investments involve risk including loss of principal. The figures in the chart above assume reinvestments of dividends. They do not reflect any fees, expenses or tax consequences, which would lower results. Because these indices are not managed portfolios, there are no advisory fees or internal management expenses reflected in their performance. Investors cannot invest directly in any index. The figures represent an initial investment of \$10,000. The Standard & Poor's 500®, which is an unmanaged group of securities, is considered to be representative of the stock market in general. Bloomberg U.S. Aggregate Bond Index: Often referred to as "the S&P 500 Index of bonds," the Bloomberg U.S. Aggregate Bond Index represents the dollar-denominated, investment-grade, fixed-rate, taxable U.S. bond market. The index includes government and corporate securities, mortgage-backed securities, and asset-backed securities, with maturities of at least one year. The U.S. 30-Day T-bills are government backed short-term investments considered to be risk-free and as good as cash because the maturity is only one month and are represented by the IA SBBI US 30 Day T-Bill TR index. Treasury Bills are secured by the full faith and credit of the U.S. Government and offer a fixed rate of return, while an investment in the stock market offers no such guarantee. Inflation history is represented by the IA SBBI US Inflation index. Investors cannot invest directly in any index.

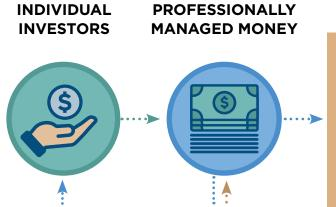
# INVEST WITH PROFESSIONAL MANAGEMENT

Mutual funds are a great way to become an "owner," not a "loaner." They give average families the advantage of investing in the economy, with the opportunity to reduce risk with professional management and diversification. There's no doubt that there is risk — after all, you're buying a little piece of the economy, and the economy is influenced by many factors. But, as you've learned here, in exchange for that risk, you have the potential for a higher rate of return.



#### What Is a Mutual Fund?

A mutual fund is an opportunity for you, together with many other investors, to pool your money. Professional money managers invest the "pool" for you, keeping the investments under professional supervision. The money managers use their knowledge of securities and changing market conditions to invest the pooled assets in many different companies within a variety of industries.



#### SAMPLE MUTUAL FUND HOLDINGS

#### The Procter & Gamble Company

Consumer products including Febreze, Crest, Downy, Gillette, Tide

Microsoft Corporation Technology including Windows computer software, Xbox video game system

Pfizer, Inc. Pharmaceuticals including Advil, Lipitor, Celebrex

McDonald's Corporation Global fast-food operator and consumer brand

#### Verizon Communications, Inc.

Telecommunications including wireless voice and data. broadband Internet

Netflix, Inc. Entertainment including subscription memberships for TV shows, films and games, streaming services

Amazon.com, Inc. Technology including e-commerce, cloud computing, online advertising, digital streaming, and Al

#### Did you know the typical mutual fund holds more than 150 stocks on average?

Each mutual fund invests differently. Read the mutual fund's prospectuses to determine how a fund may invest and to determine its current holdings. Mutual funds are actively managed portfolios and incur fees and internal management costs. The value of a fund fluctuates and, shares, when redeemed, may be less than the original value. Investments in mutual funds involve risk including loss of principal. Source: Morningstar. Average based on 3,276 U.S. domestic equity open-end funds. The list above is an example and does not represent the holding of an actual mutual fund.

#### The Three "Ds" of Investing

#### DISCIPLINE

By staying focused and staying invested through all market activity, you can increase your long-term potential because missing even a handful of the best-performing days in the market over time can considerably diminish your returns. Experts say market "timing" is a bad way to invest. The key is to maintain a long-term view and stay focused on your goals.

#### **DIVERSIFICATION**

Because there is no single, perfect investment, take advantage of the next best thing which is to build your portfolio by balancing a variety of investments. Together these investments help you achieve your goals and reduce your portfolio's risk. This may also work to increase returns by offsetting losses in one asset class with an opportunity for gains in another. Diversification does not assure a profit or protect against loss.

#### DOLLAR-COST AVERAGING

Dollar-cost averaging means investing a certain fixed amount

each month, regardless of what's happening in the stock market. This eliminates having to predict when to invest as you will be able to take advantage of the market highs and lows — by purchasing fewer units when the prices are high and more units when the prices are low. While dollar-cost averaging can't assure a profit or protect against loss, it does show how a systematic investing plan, sustained over a period of time has the potential to pay off, relieving your worries about whether the market is up or down.

Dollar-cost averaging is a technique for lowering average cost per share over time. Dollar-cost averaging cannot assure a profit or protect against loss in declining markets. Investors should consider their ability to continue to invest in periods of low-price levels. These values are hypothetical and not intended to reflect any specific market period.

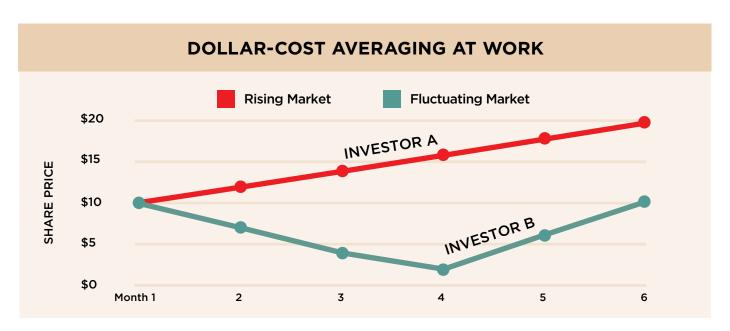
# Who Do You Think Earned More Money?

Dollar-cost averaging is one of the most important principles in this How Money Works<sup>™</sup> financial education book.

**Investor A** began purchasing his shares as the market soared. Right after **Investor B** started purchasing his shares, the market fell and then recovered to where it was at the beginning of his investment period.

If you picked **Investor A**, you're wrong! **Investor B** was able to take advantage of the downturn in the market and use his \$100 monthly investment to purchase shares at a lower price, which meant more shares purchased. With his \$600 investment he purchased 125.95 shares at an average price of \$4.76 per share.

**Investor A's** \$600 investment purchased 42.28 shares at an average price of \$14.19 per share. In a fluctuating market, **Investor B** was able to accumulate more shares at a lower price than **Investor A** did in a rising market. That's the power of dollar-cost averaging.





Dollar-cost averaging is a technique for lowering average cost per share over time. Dollar-cost averaging cannot assure a profit or protect against loss in declining markets. Investors should consider their ability to continue to invest in periods of low-price levels. These values are hypothetical and not intended to reflect any specific market period.



# YOU CAN DO IT

At first glance, achieving financial security may seem overwhelming. But, as you've seen in these pages, the path to financial independence starts with understanding a few basic concepts — and implementing them in your life. Winning the financial "war" is the result of winning tiny battles day to day. Whatever your present situation, it's important to get started today. If you put together a simple plan and follow it, you'll be amazed at the progress you can make.



Scan this code or visit
TheRealHowMoneyWorks.com
to learn more.



**Think about it.** Are the retired people you know living life on their own terms? Did they have to work longer than they wanted and put off retirement until it was too late to really enjoy that time? Do they wish they had started earlier with a financial game plan for their golden years? Don't make that mistake. Get started now and take control of your future.

PRIMERICA and the Primerica Logo are trademarks of Primerica, Inc., registered in the U.S. and Canada. HOW MONEY WORKS™ is a trademark of Primerica, Inc. All rights reserved.

Primerica offers a business opportunity that involves the sale of term life insurance and various other financial service products. Primerica representatives are independent contractors, not employees. Their earnings are based on the sale of products offered by Primerica and also qualifying product referrals. Importantly, Primerica representatives must be appropriately licensed for each product line before they are qualified to make a sale.

Primerica representatives market term life insurance underwritten by National Benefit Life Insurance Company, Home Office: Long Island City, NY in New York State; Primerica Life Insurance Company, Executive Offices: Duluth, GA in all other U.S. jurisdictions; and Primerica Life Insurance Company of Canada, Home Office: Suite 400, 6985 Financial Drive, Mississauga, ON, L5N OG3, Phone: 905-812-2900 in Canada.

In the U.S., securities and advisory services are offered by PFS Investments Inc., 1 Primerica Parkway, Duluth, Georgia 30099-0001, member FINRA [www.finra.org]. Primerica and PFS Investments Inc. are affiliated companies. PFS Investments Inc. conducts its advisory business under the name Primerica Advisors.

Primerica representatives are not financial or estate planners, tax advisors, budget planners, credit counselors, or debt managers. For related advice, individuals should consult an appropriately licensed professional.

A Primerica representative's ability to offer products and services is based on the licenses held by the individual, and the states in which the individual is registered. Not all representatives are authorized to sell all products and services.

Debt stacking optimizes your total monthly payment by focusing on paying off each debt in an efficient manner. As each debt is paid off, that payment is applied to the next debt in the plan until all debts are paid off. Neither Primerica nor its representatives are certified or registered financial planners or tax advisors and do not offer or provide services such as credit repair or improvement, budget planning, debt or credit counseling, debt management or settlement, or other similar services.

This information is educational and is not intended to be a recommendation to buy, sell or hold a security or to adopt a particular investment strategy or to be a solicitation of a life insurance policy.

Not for use in New York State.

© 2003-2020, 2022-2024 Primerica / A9162 / 63346 / 3824390 / 8.24

